


BINGHATTI
ST/+RLIGHT

### A LEGACY OF ARCHITECTURAL ARTISTRY

IN THE HEART OF DUBAI'S VIBRANT REAL ESTATE LANDSCAPE, BINGHATTI STANDS AS A TESTAMENT TO ARCHITECTURAL INGENUITY AND UNWAVERING COMMITMENT TO EXCELLENCE. AS A DISTINGUISHED EMIRATI PROPERTY BRAND, BINGHATTI HAS CARVED A NICHE FOR ITSELF BY CREATING ICONIC LANDMARKS THAT REDEFINE THE SKYLINE. THE BRAND'S DIVERSE PORTFOLIO CATERS TO A WIDE SPECTRUM OF DISCERNING CLIENTELE, OFFERING PROJECTS THAT RANGE FROM ACCESSIBLE ELEGANCE TO ULTRA-HIGH-END LUXURY. BINGHATTI'S SIGNATURE DESIGN DNA, METICULOUSLY WOVEN INTO EACH DEVELOPMENT, SETS IT APART ON THE GLOBAL STAGE. WITH OVER 60 PROJECTS VALUED AT MORE THAN AED 30 BILLION, BINGHATTI IS A LEADING PRIVATELY HELD DEVELOPER IN THE UAE. THE COMPANY'S IMPRESSIVE TRACK RECORD, INCLUDING THE SUCCESSFUL DELIVERY OF 20,000 UNITS PRIOR TO 2024, UNDERSCORES ITS DEDICATION TO CRAFTING EXCEPTIONAL LIVING SPACES. THROUGH GROUNDBREAKING COLLABORATIONS WITH PRESTIGIOUS LUXURY BRANDS SUCH AS BUGATTI, MERCEDES-BENZ, AND JACOB & CO., BINGHATTI CONTINUES TO PUSH BOUNDARIES AND SET NEW BENCHMARKS IN THE WORLD OF BRANDED REAL ESTATE.

Binghatti Starlight



ABOVE THE WAKING HUM.

A NEW CONSTELLATION IGNITES.

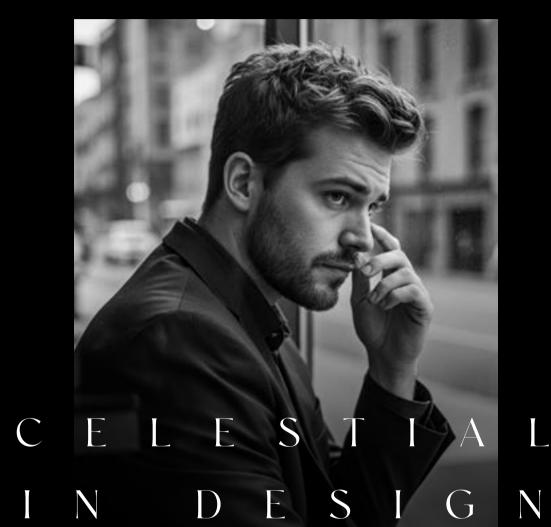
STARLIGHT.



### MORE THAN A HOME, A NORTH STAR

STARLIGHT IS AN INVITATION TO THOSE WHO SEEK A LIFE LESS ORDINARY. IT'S A PLACE WHERE DREAMS TAKE FLIGHT, WHERE ASPIRATIONS ARE REALISED, AND WHERE EVERY BREATH IS AN OPPORTUNITY TO REACH FOR THE STARS. EMBRACE A LIFESTYLE THAT IS BOTH GROUNDED AND CELESTIAL, WHERE LUXURY AND TRANQUILITY CONVERGE.






### ARCHITECTURE IS

A CELESTIAL PLAY, A DANCE OF LIGHT AND SHADOW ACROSS ITS STARLIT FAÇADE. HEXAGONAL FACETS, LIKE STARS SCATTERED ACROSS THE NIGHT SKY, CAPTURE THE DUBAI SUN, CREATING A MESMERISING INTERPLAY OF REFLECTION AND SHIMMER. THIS DYNAMIC FAÇADE IS A TESTAMENT TO BINGHATTI'S COMMITMENT TO PUSHING THE BOUNDARIES OF DESIGN, CREATING A BUILDING THAT IS BOTH ICONIC

AND BREATHTAKING.

Binghatti Starlight



### ABOUT STARLIGHT A TESTAMENT TO ARCHITECTURAL BRILLIANCE



EXPLORE THE VISION BEHIND STARLIGHT, A TESTAMENT TO
BINGHATTI'S UNWAVERING COMMITMENT TO CREATING ICONIC
LANDMARKS THAT REDEFINE THE DUBAI SKYLINE. DISCOVER
HOW THE CELESTIAL THEME IS WOVEN INTO EVERY ASPECT OF
THE DEVELOPMENT, FROM THE BUILDING'S ARCHITECTURE TO
THE CURATED AMENITIES.



### PROJECT FACTS & KEY HIGHLIGHTS



STARLIGHT'S INTERIORS ARE PLACES OF REFINED ELEGANCE,
A HAVEN OF TRANQUILITY WHERE YOU CAN ESCAPE THE
HUSTLE AND BUSTLE OF CITY LIFE. SUBTLE HUES, RICH
TEXTURES, AND CAREFULLY CURATED FURNISHINGS CREATE
AN ATMOSPHERE OF UNDERSTATED LUXURY, ALLOWING YOUR
PERSONAL STYLE TO SHINE.



### PROPERTY TYPE

RESIDENTIAL + RETAIL

### PLOT AREA

4116.78 SQ. M 44313.00 SQFT

### BUILDING DESCRIPTION

3B + G + 3P + 20 RESIDENTIAL FLOORS + ROOF

### NUMBER OF UNITS

 STUDIO APT.
 294

 1-BED APT.
 155

 2-BED APT.
 61

### TOTAL UNITS

TOTAL RESIDENTIAL
UNITS: 510
SHOP(GROUND FLOOR): 01



WITHIN, A STELLAR RETREAT UNFOLDS.

EACH RESIDENCE, A PRIVATE OBSERVATORY.

THE CITY LIGHTS, A FIELD OF STARS STRETCHING OUTWARD.








STARLIGHT IS EQUALLY A CONSTELLATION OF INDIVIDUALS,
FAMILIES, AND INVESTORS WHO SHARE A PASSION FOR
CURATED LIVING. CONNECT WITH LIKE-MINDED NEIGHBOURS IN
BEAUTIFULLY DESIGNED SHARED SPACES, BATHED IN NATURAL
LIGHT. CREATE LASTING MEMORIES AND CAPTURE MEANINGFUL
CONNECTIONS IN A COMMUNITY THAT SHINES AS BRIGHTLY AS
THE STARS ABOVE.

### A HARMONIOUS COMMUNITY






### STEP INTO

A WORLD WHERE METICULOUS CRAFTSMANSHIP MEETS CELESTIAL INSPIRATION. EACH RESIDENCE IS A TESTAMENT TO BINGHATTI'S THAT FRAME BREATHTAKING VIEWS OF THE CITY SKYLINE, TRANSFORMING YOUR HOME INTO A PRIVATE OBSERVATORY.

Binghatti Starlight





WITHIN STARLIGHT'S WALLS, A SANCTUARY AWAITS. EACH RESIDENCE IS A HAVEN OF TRANQUILITY,


METICULOUSLY DESIGNED TO PROVIDE AN ESCAPE FROM THE EVERYDAY. RELAX AND RECHARGE IN SPACES THAT

INSPIRE SERENITY AND CONTEMPLATION, WHERE THE CITY'S HUM FADES IN THE DISTANCE.

### L I V E A M O N G S T

### T H E S T A R S

STARLIGHT IS AN INVITATION TO EMBRACE A LIFE LESS ORDINARY. IT'S A PLACE WHERE YOU CAN CONNECT WITH A VIBRANT COMMUNITY, ENJOY CURATED AMENITIES, AND CREATE LASTING MEMORIES IN A SETTING THAT IS BOTH CELESTIAL AND SERENE.



STARLIGHT'S INTERIORS ARE PLACES OF REFINED ELEGANCE, A HAVEN OF TRANQUILITY WHERE YOU CAN ESCAPE THE HUSTLE AND BUSTLE OF CITY LIFE. SUBTLE HUES, RICH TEXTURES, AND CAREFULLY CURATED FURNISHINGS CREATE AN ATMOSPHERE OF UNDERSTATED LUXURY, ALLOWING YOUR PERSONAL STYLE TO SHINE.

A P E R S O N A L C C D

STEP INTO RESIDENCES THAT REDEFINE MODERN LIVING. EXPANSIVE WINDOWS FRAME BREATHTAKING VIEWS OF THE DUBAI SKYLINE, TRANSFORMING YOUR HOME INTO A PRIVATE OBSERVATORY WHERE YOU CAN MARVEL AT THE CITY LIGHTS, YOUR PERSONAL GALAXY.



## DESIGN DETAILS STELLAR RETREAT UNFOLDS







STEP INTO A WORLD WHERE METICULOUS CRAFTSMANSHIP
MEETS CELESTIAL INSPIRATION. EACH RESIDENCE IS A
TESTAMENT TO BINGHATTI'S UNWAVERING PURSUIT OF
EXCELLENCE, WITH EXPANSIVE WINDOWS THAT FRAME
BREATHTAKING VIEWS OF THE CITY SKYLINE, TRANSFORMING
YOUR HOME INTO A PRIVATE OBSERVATORY.







STARLIGHT OFFERS A CURATED COLLECTION OF AMENITIES DESIGNED TO ENHANCE YOUR LIFESTYLE. TAKE A REFRESHING DIP IN THE POOL, UNWIND IN THE BEAUTIFULLY LANDSCAPED OUTDOOR SPACES, OR FIND YOUR RHYTHM IN THE STATE-OF-THE-ART FITNESS CENTRE. EVERY SPACE IS DESIGNED TO IGNITE CONNECTION, ENCOURAGE RELAXATION, AND LIFT YOUR EVERY DAY.












EXPLORE A VARIETY OF THOUGHTFULLY DESIGNED FLOOR PLANS,

EACH CRAFTED TO MEET THE NEEDS OF DISCERNING INDIVIDUALS AND

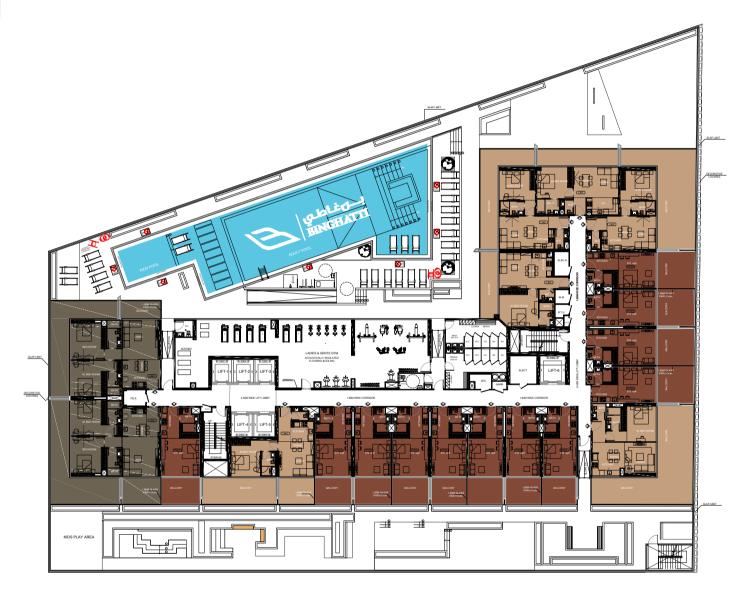
FAMILIES. FROM STUDIOS TO TWO-BEDROOM APARTMENTS, STARLIGHT

OFFERS A SPACE FOR EVERYONE TO SHINE.

Binghaffi Starlight



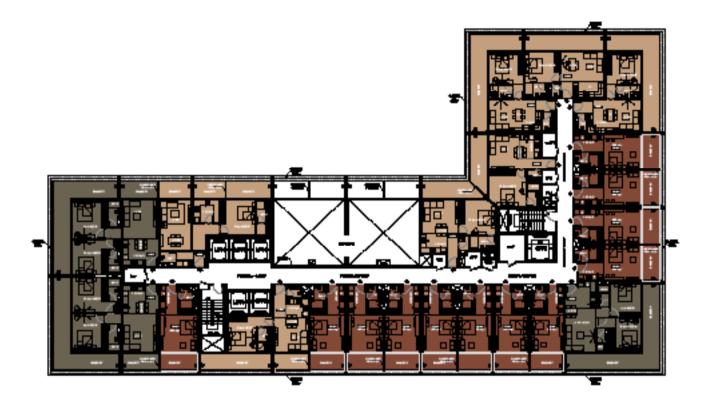




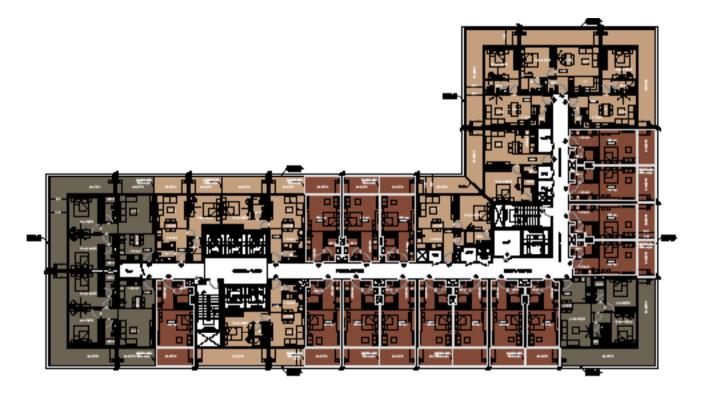
STUDIO 1 BEDROOM 2 BEDROOM

Disclaimer: 1. All room dimensions are measured to structural elements and exclude wall finishes and construction tolerances. 2. All dimensions have been provided by our consultant architects. 3. All materials, dimensions and drawings are approximate. Information is subject to change without notice. 4. Actual suite area may vary from the stated area. Drawings not to scale. The developer reserves the right to make revisions. 5. Calculation of suite area is measured as the area bounded by the centre line of demising or partition walls separating one unit from another unit, the exterior face of all exterior walls, and the exterior face of the corridor wall enclosing the adjoining unit. 6. Calculation of balcony area is measured as the area bounded by the centre line of demising or partition walls separating one unit from another unit, the outmost face of the enclosing guard and the external face of the adjoining balcony. 7. The units are measured at typical floor in the building. Columns may varyt in size depending on the floor level. 8. For each unit type, unit sizes and details might be slightly different. Please refer to the sales and purchase agreement for the actual size of each specific unit.





STUDIO 1 BEDROOM 2 BEDROOM

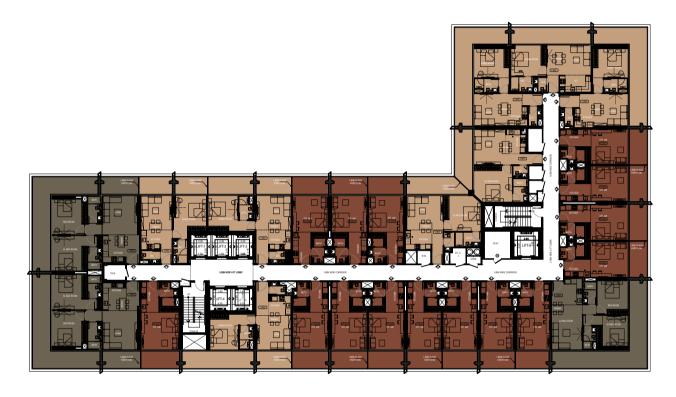




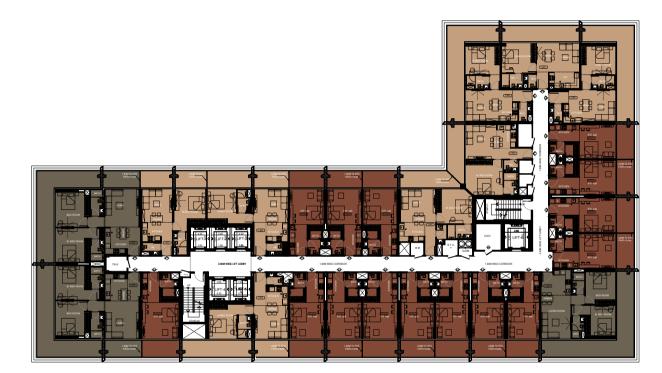


STUDIO 1 BEDROOM 2 BEDROOM

Disclaimer: 1. All room dimensions are measured to structural elements and exclude wall finishes and construction tolerances. 2. All dimensions have been provided by our consultant architects. 3. All materials, dimensions and drawings are approximate. Information is subject to change without notice. 4. Actual suite area may vary from the stated area. Drawings not to scale. The developer reserves the right to make revisions. 5. Calculation of suite area is measured as the area bounded by the centre line of demising or partition walls separating one unit from another unit, the exterior face of all exterior walls, and the exterior face of the corridor wall enclosing the adjoining unit. 6. Calculation of balcony area is measured as the area bounded by the centre line of demising or partition walls separating one unit from another unit, the outmost face of the enclosing guard and the external face of the adjoining balcony. 7. The units are measured at typical floor in the building. Columns may varyt in size depending on the floor level. 8. For each unit type, unit sizes and details might be slightly different. Please refer to the sales and purchase agreement for the actual size of each specific unit.



STUDIO 1 BEDROOM 2 BEDROOM

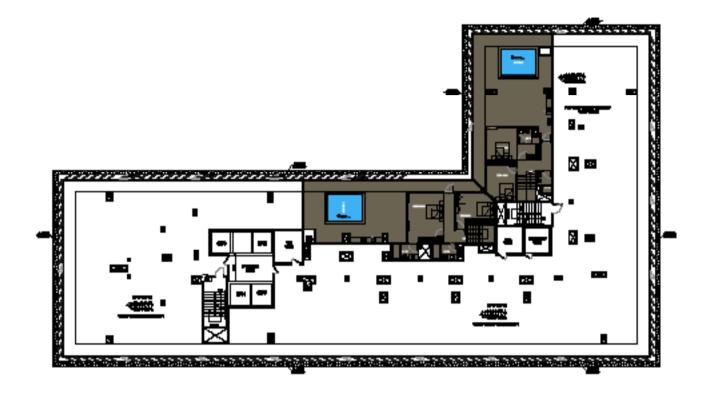


STUDIO 1 BEDROOM 2 BEDROOM

Disclaimer: 1. All room dimensions are measured to structural elements and exclude wall finishes and construction tolerances. 2. All dimensions have been provided by our consultant architects. 3. All materials, dimensions and drawings are approximate. Information is subject to change without notice. 4. Actual suite area may vary from the stated area. Drawings not to scale. The developer reserves the right to make revisions. 5. Calculation of suite area is measured as the area bounded by the centre line of demising or partition walls separating one unit from another unit, the exterior face of all exterior walls, and the exterior face of the corridor wall enclosing the adjoining unit. 6. Calculation of balcony area is measured as the area bounded by the centre line of demising or partition walls separating one unit from another unit, the outmost face of the enclosing guard and the external face of the adjoining balcony. 7. The units are measured at typical floor in the building. Columns may varyt in size depending on the floor level. 8. For each unit type, unit sizes and details might be slightly different. Please refer to the sales and purchase agreement for the actual size of each specific unit.



ROOF FLOOR



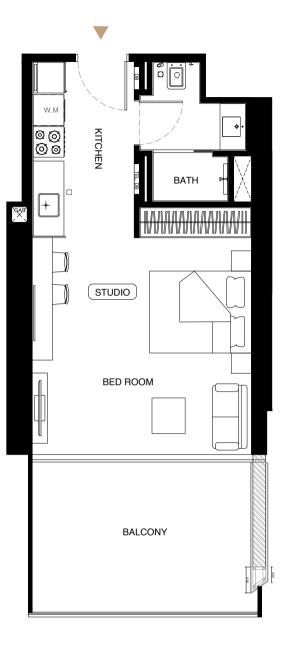
STUDIO 1 BEDROOM 2 BEDROOM

Disclaimer: 1. All room dimensions are measured to structural elements and exclude wall finishes and construction tolerances. 2. All dimensions have been provided by our consultant architects. 3. All materials, dimensions and drawings are approximate. Information is subject to change without notice. 4. Actual suite area may vary from the stated area. Drawings not to scale. The developer reserves the right to make revisions. 5. Calculation of suite area is measured as the area bounded by the centre line of demising or partition walls separating one unit from another unit, the exterior face of all exterior walls, and the exterior face of the corridor wall enclosing the adjoining unit. 6. Calculation of balcony area is measured as the area bounded by the centre line of demising or partition walls separating one unit from another unit, the outmost face of the enclosing guard and the external face of the adjoining balcony. 7. The units are measured at typical floor in the building. Columns may varyt in size depending on the floor level. 8. For each unit type, unit sizes and details might be slightly different. Please refer to the sales and purchase agreement for the actual size of each specific unit.

STUDIO 1 BEDROOM 2 BEDROOM

### STUDIOS

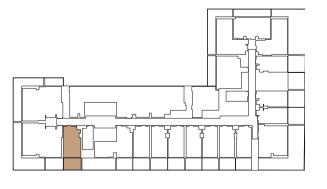
# STUDIO TYPE 01

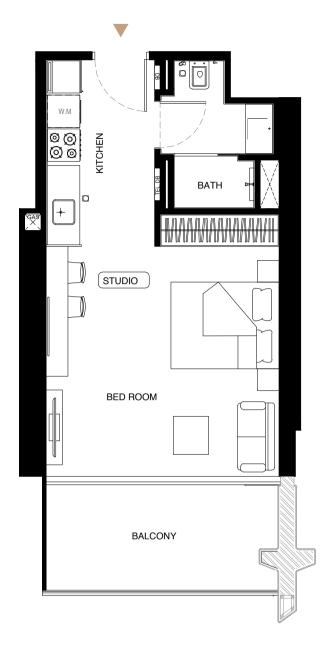


AREA	SQ.M.	SQ.FT.
SUITE AREA	35.22 m²	379.10 ft²
BALCONY AREA	13.42 m²	144.45 ft²
TOTAL UNIT AREA	48.64 m²	523.56 ft <sup>2</sup>

### FLAT DESIGN COMPONENTS

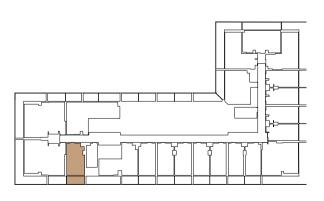
BATH	4 m <sup>2</sup>
STUDIO	20 m²
KITCHEN	7 m²





AREA	SQ.M.	SQ.FT.
SUITE AREA	35.21 m <sup>2</sup>	379.00 ft <sup>2</sup>
BALCONY AREA	9.09 m²	97.84 ft²
TOTAL UNIT AREA	44.30 m²	476.84 ft²

BATH	4 m²
STUDIO	20 m²
KITCHEN	7 m²



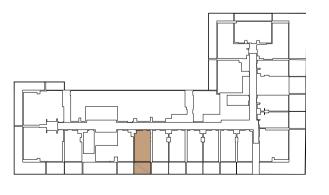
# STUDIO TYPE 03



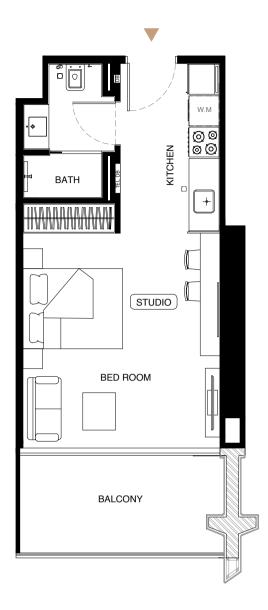
AREA	SQ.M.	SQ.FT.
SUITE AREA	33.40 m <sup>2</sup>	359.51 ft <sup>2</sup>
BALCONY AREA	12.87 m <sup>2</sup>	138.53 ft <sup>2</sup>
OTAL UNIT AREA	46.27 m <sup>2</sup>	498.05 ft <sup>2</sup>

### FLAT DESIGN COMPONENTS

BATH	4 m²
STUDIO	18 m²
KITCHEN	7 m²

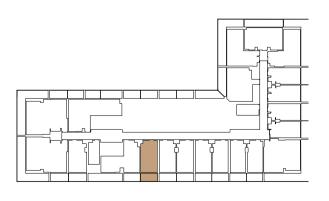


Disclaimer: 1. All room dimensions are measured to structural elements and exclude wall finishes and construction tolerances. 2. All dimensions have been provided by our consultant architects. 3. All materials, dimensions and drawings are approximate. Information is subject to change without notice. 4. Actual suite area may vary from the stated area. Drawings not to scale. The developer reserves the right to make revisions. 5. Calculation of suite area is measured as the area bounded by the centre line of demising or partition walls separating one unit from another unit, the exterior face of all exterior walls, and the exterior face of the corridor wall enclosing the adjoining unit. 6. Calculation of balcony area is measured as the area bounded by the centre line of demising or partition walls separating one unit from another unit, the outmost face of the enclosing guard and the external face of the adjoining balcony. 7. The units are measured at typical floor in the building. Columns may varyt in size depending on the floor level. 8. For each unit type, unit sizes and details might be slightly different. Please refer to the sales and purchase agreement for the actual size of each specific unit.

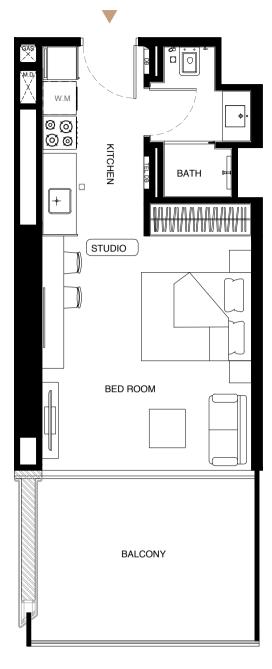


AREA	SQ.M.	SQ.FT.
SUITE AREA	33.40 m <sup>2</sup>	359.51 ft <sup>2</sup>
BALCONY AREA	8.61 m²	92.68 ft <sup>2</sup>
TOTAL UNIT AREA	42.01 m <sup>2</sup>	452.19 ft <sup>2</sup>

BATH	4 m²
STUDIO	18 m²
KITCHEN	7 m <sup>2</sup>



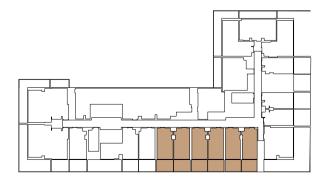
# STUDIO TYPE 05



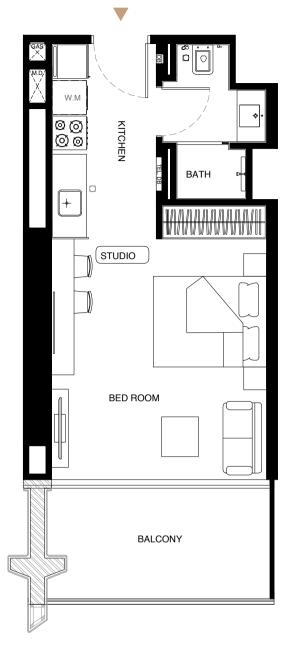
AREA	SQ.M.	SQ.FT.
SUITE AREA	31.73 m²	341.54 ft²
BALCONY AREA	12.41 m²	133.58 ft²
TOTAL UNIT AREA	44.14 m²	475.12 ft²

### FLAT DESIGN COMPONENTS

BATH	4 m <sup>2</sup>
STUDIO	17 m²
KITCHEN	7 m²

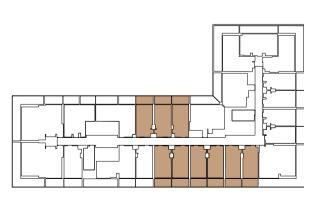


Disclaimer: 1. All room dimensions are measured to structural elements and exclude wall finishes and construction tolerances. 2. All dimensions have been provided by our consultant architects. 3. All materials, dimensions and drawings are approximate. Information is subject to change without notice. 4. Actual suite area may vary from the stated area. Drawings not to scale. The developer reserves the right to make revisions. 5. Calculation of suite area is measured as the area bounded by the centre line of demising or partition walls separating one unit from another unit, the exterior face of all exterior walls, and the exterior face of the corridor wall enclosing the adjoining unit. 6. Calculation of balcony area is measured as the area bounded by the centre line of demising or partition walls separating one unit from another unit, the outmost face of the enclosing guard and the external face of the adjoining balcony. 7. The units are measured at typical floor in the building. Columns may varyt in size depending on the floor level. 8. For each unit type, unit sizes and details might be slightly different. Please refer to the sales and purchase agreement for the actual size of each specific unit.

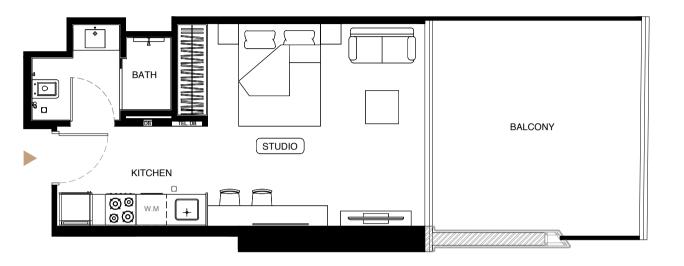


AREA	SQ.M.	SQ.FT.
SUITE AREA	30.57 m²	329.05 ft <sup>2</sup>
BALCONY AREA	8.00 m <sup>2</sup>	86.11 ft <sup>2</sup>
TOTAL UNIT AREA	38.57 m²	415.16 ft <sup>2</sup>

BATH	4 m²
STUDIO	17 m²
KITCHEN	7 m²



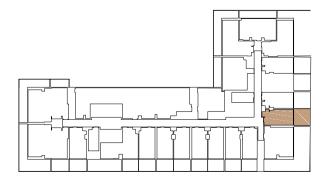
# STUDIO TYPE 07



AREA	SQ.M.	SQ.FT.
SUITE AREA	31.46 m²	338.63 ft²
BALCONY AREA	17.95 m²	193.21 ft²
TOTAL UNIT AREA	49.41 m²	531.84 ft²

### FLAT DESIGN COMPONENTS

BATH	4 m <sup>2</sup>
STUDIO	18 m²
KITCHEN	6 m <sup>2</sup>

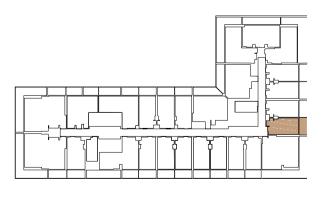


Disclaimer: 1. All room dimensions are measured to structural elements and exclude wall finishes and construction tolerances. 2. All dimensions have been provided by our consultant architects. 3. All materials, dimensions and drawings are approximate. Information is subject to change without notice. 4. Actual suite area may vary from the stated area. Drawings not to scale. The developer reserves the right to make revisions. 5. Calculation of suite area is measured as the area bounded by the centre line of demising or partition walls separating one unit from another unit, the exterior face of all exterior walls, and the exterior face of the corridor wall enclosing the adjoining unit. 6. Calculation of balcony area is measured as the area bounded by the centre line of demising or partition walls separating one unit from another unit, the outmost face of the enclosing guard and the external face of the adjoining balcony. 7. The units are measured at typical floor in the building. Columns may varyt in size depending on the floor level. 8. For each unit type, unit sizes and details might be slightly different. Please refer to the sales and purchase agreement for the actual size of each specific unit.



AREA	SQ.N	<b>V</b> I.	SQ.FT.
SUITE AREA	31.48	m²	338.85 ft²
BALCONY AREA	8.82	m²	94.94 ft²
TOTAL UNIT AREA	40.30	m²	433.79 ft²

BATH	4 m²
STUDIO	18 m²
KITCHEN	6 m <sup>2</sup>



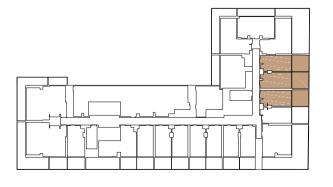
STUDIO TYPE



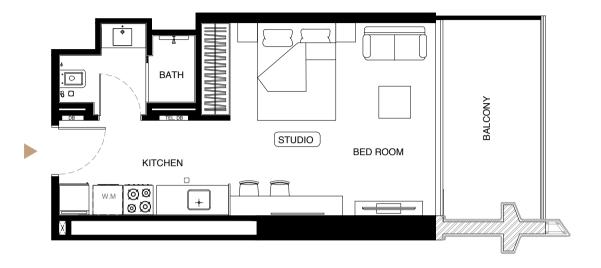
SQ.M.	SQ.FT.
33.00 m <sup>2</sup>	355.21 ft <sup>2</sup>
18.27 m <sup>2</sup>	196.66 ft <sup>2</sup>
51.27 m <sup>2</sup>	551.87 ft <sup>2</sup>
	33.00 m² 18.27 m²

### FLAT DESIGN COMPONENTS

BATH	4 m <sup>2</sup>
STUDIO	18 m²
KITCHEN	7 m <sup>2</sup>

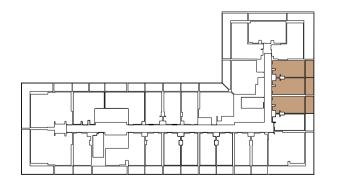


Disclaimer: 1. All room dimensions are measured to structural elements and exclude wall finishes and construction tolerances. 2. All dimensions have been provided by our consultant architects. 3. All materials, dimensions and drawings are approximate. Information is subject to change without notice. 4. Actual suite area may vary from the stated area. Drawings not to scale. The developer reserves the right to make revisions. 5. Calculation of suite area is measured as the area bounded by the centre line of demising or partition walls separating one unit from another unit, the exterior face of all exterior walls, and the exterior face of the corridor wall enclosing the adjoining unit. 6. Calculation of balcony area is measured as the area bounded by the centre line of demising or partition walls separating one unit from another unit, the outmost face of the enclosing guard and the external face of the adjoining balcony. 7. The units are measured at typical floor in the building. Columns may varyt in size depending on the floor level. 8. For each unit type, unit sizes and details might be slightly different. Please refer to the sales and purchase agreement for the actual size of each specific unit.

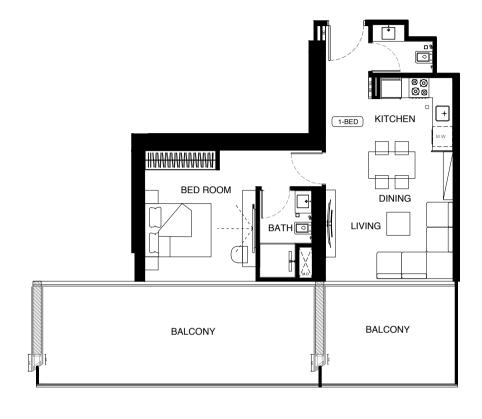


AREA	SQ.N	Л.	SQ.F	T.
SUITE AREA	33.00	m²	355.21	ft²
BALCONY AREA	8.82	m²	94.94	ft²
TOTAL UNIT AREA	41.82	m²	450.15	ft²

BATH	4 m <sup>2</sup>
STUDIO	18 m²
KITCHEN	7 m²

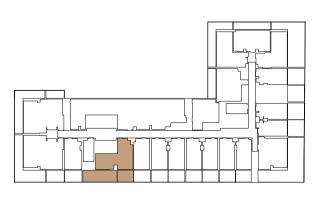


### 1BEDROOMS

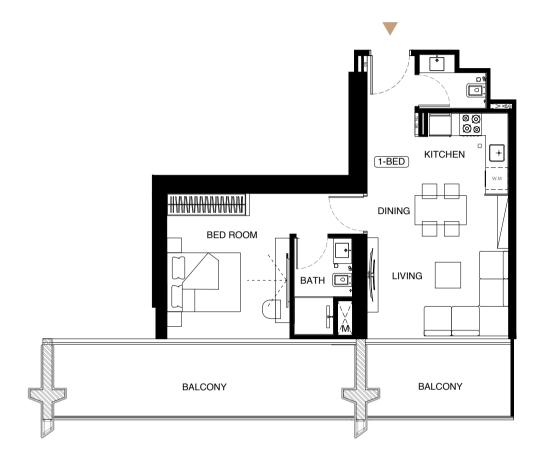


AREA	SQ.M	SQ.
SUITE AREA	54.20 m <sup>2</sup>	583.40 ft <sup>2</sup>
BALCONY AREA	38.13 m²	410.43 ft <sup>2</sup>
TOTAL UNIT AREA	92.33 m²	993.83 ft <sup>2</sup>

M.BATH	4 m²
M.BEDROOM	15 m²
LIVING & DINING	15 m²
KITCHEN	5 m²
CORRIDOR	5 m²
WC	2 m²



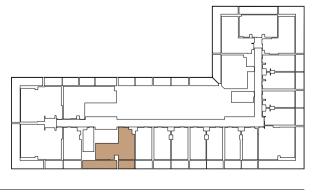
BEDROOM TYPE



AREA	SQ.M.	SQ.FT.
SUITE AREA	54.19 m <sup>2</sup>	583.30 ft <sup>2</sup>
BALCONY AREA	25.54 m <sup>2</sup>	274.91 ft <sup>2</sup>
TOTAL UNIT AREA	79.73 m²	858.21 ft <sup>2</sup>

### FLAT DESIGN COMPONENTS

M.BATH	4 m²
M.BEDROOM	15 m²
LIVING & DINING	15 m²
KITCHEN	5 m <sup>2</sup>
CORRIDOR	5 m <sup>2</sup>
WC	2 m²



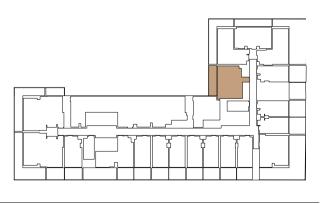
Disclaimer: 1. All room dimensions are measured to structural elements and exclude wall finishes and construction tolerances. 2. All dimensions have been provided by our consultant architects. 3. All materials, dimensions and drawings are approximate. Information is subject to change without notice. 4. Actual suite area may vary from the stated area. Drawings not to scale. The developer reserves the right to make revisions. 5. Calculation of suite area is measured as the area bounded by the centre line of demising or partition walls separating one unit from another unit, the exterior face of all exterior walls, and the exterior face of the corridor wall enclosing the adjoining unit. 6. Calculation of balcony area is measured as the area bounded by the centre line of demising or partition walls separating one unit from another unit, the outmost face of the enclosing guard and the external face of the adjoining balcony. 7. The units are measured at typical floor in the building. Columns may varyt in size depending on the floor level. 8. For each unit type, unit sizes and details might be slightly different. Please refer to the sales and purchase agreement for the actual size of each specific unit.



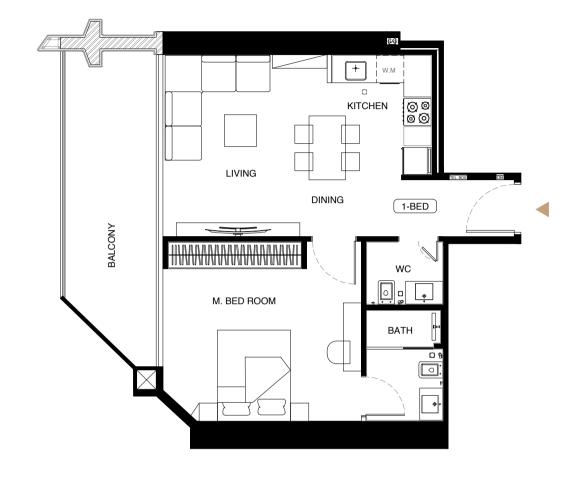
	TIVING DINING DI	
BALCONY	0.940 U.S. WC	1.050
	M. BED ROOM  BATH	

AREA	SQ.M.	SQ.FT.
SUITE AREA	55.35 m²	595.78 ft²
BALCONY AREA	15.70 m²	168.99 ft²
TOTAL UNIT AREA	71.05 m <sup>2</sup>	764.78 ft <sup>2</sup>

M.BATH	5 m²
M.BEDROOM	18 m²
LIVING & DINING	14 m²
KITCHEN	6 m²
CORRIDOR	5 m <sup>2</sup>
WC	2 m <sup>2</sup>



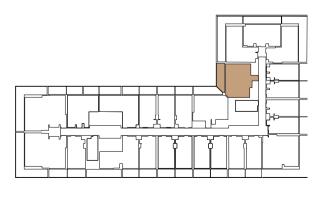
$\geq$	
O	
O	
面	
$\Box$	
T	



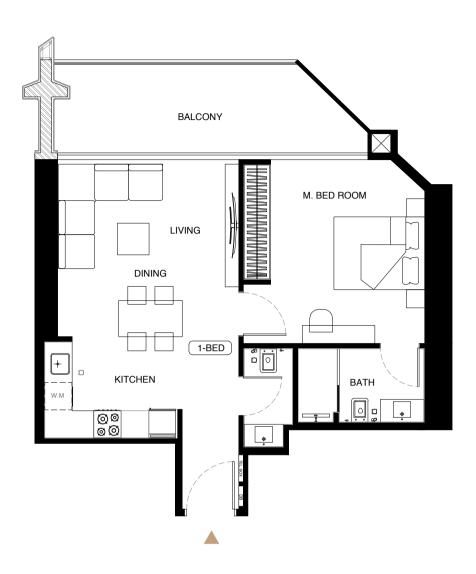
AREA	SQ.M.	SQ.FT.
SUITE AREA	55.31 m²	595.35 ft <sup>2</sup>
BALCONY AREA	13.37 m²	143.91 ft²
TOTAL UNIT AREA	68.68 m <sup>2</sup>	739.27 ft²

### FLAT DESIGN COMPONENTS

M.BATH	4 m <sup>2</sup>
M.BEDROOM	17 m²
LIVING & DINING	16 m²
KITCHEN	5 m <sup>2</sup>
CORRIDOR	4 m <sup>2</sup>
WC	2 m <sup>2</sup>

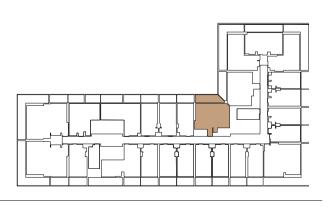


Disclaimer: 1. All room dimensions are measured to structural elements and exclude wall finishes and construction tolerances. 2. All dimensions have been provided by our consultant architects. 3. All materials, dimensions and drawings are approximate. Information is subject to change without notice. 4. Actual suite area may vary from the stated area. Drawings not to scale. The developer reserves the right to make revisions. 5. Calculation of suite area is measured as the area bounded by the centre line of demising or partition walls separating one unit from another unit, the exterior face of all exterior walls, and the exterior face of the corridor wall enclosing the adjoining unit. 6. Calculation of balcony area is measured as the area bounded by the centre line of demising or partition walls separating one unit from another unit, the outmost face of the enclosing guard and the external face of the adjoining balcony. 7. The units are measured at typical floor in the building. Columns may varyt in size depending on the floor level. 8. For each unit type, unit sizes and details might be slightly different. Please refer to the sales and purchase agreement for the actual size of each specific unit.



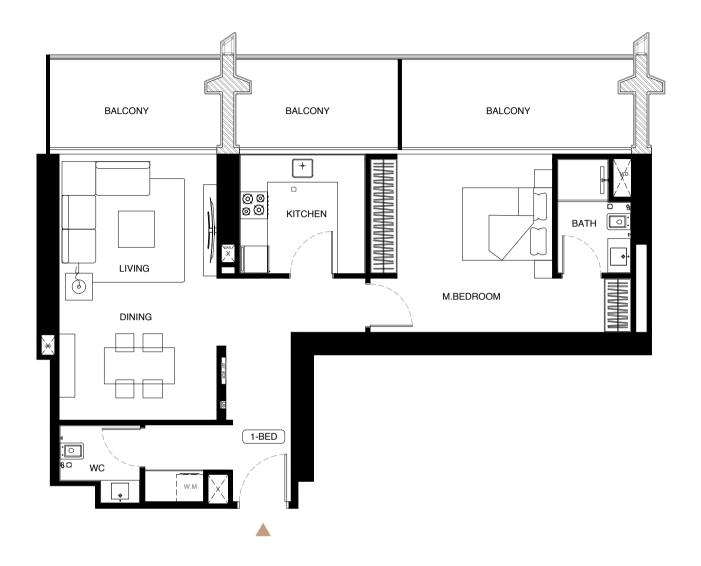
AREA	SQ.M.	SQ.FT.
SUITE AREA	56.68 m²	610.10 ft <sup>2</sup>
BALCONY AREA	13.30 m²	143.16 ft²
TOTAL UNIT AREA	69.98 m²	753.26 ft <sup>2</sup>

И.ВАТ <b>Н</b>	5 m²
M.BEDROOM	16 m²
LIVING & DINING	17 m²
KITCHEN	6 m <sup>2</sup>
CORRIDOR	4 m²
VC	2 m <sup>2</sup>



Disclaimer: 1. All room dimensions are measured to structural elements and exclude wall finishes and construction tolerances. 2. All dimensions have been provided by our consultant architects. 3. All materials, dimensions and drawings are approximate. Information is subject to change without notice. 4. Actual suite area may vary from the stated area. Drawings not to scale. The developer reserves the right to make revisions. 5. Calculation of suite area is measured as the area bounded by the centre line of demising or partition walls separating one unit from another unit, the exterior face of all exterior wall, and the exterior face of the corridor wall enclosing the adjoining unit. 6. Calculation of balcony area is measured as the area bounded by the centre line of demising or partition walls separating one unit from another unit, the external face of the adjoining balcony. 7. The units are measured at typical floor in the building. Columns may varyt in size depending on the floor level. 8. For each unit type, unit sizes and details might be slightly different. Please refer to the sales and purchase agreement for the actual size of each specific unit.

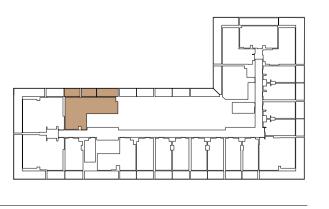
# BEDROOM TYPE

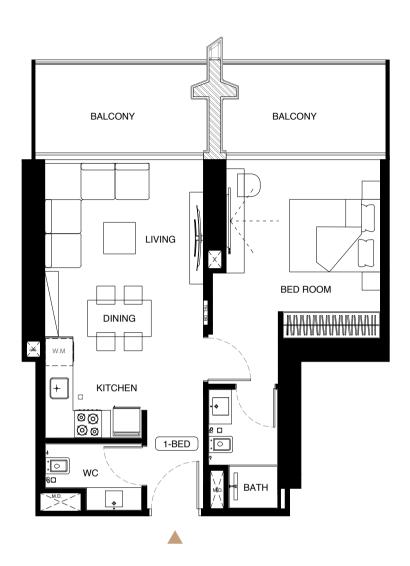


AREA	SQ.I	И.	SQ.FT.
SUITE AREA	74.76	m²	804.71 ft <sup>2</sup>
BALCONY AREA	26.55	m²	285.78 ft <sup>2</sup>
TOTAL UNIT AREA	101.31	m²	1090.49 ft²

### FLAT DESIGN COMPONENTS

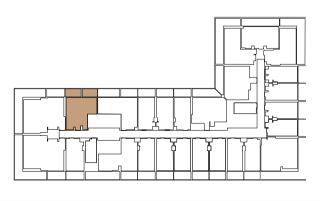
M.BATH	4 m²
M.BEDROOM	18 m²
LIVING & DINING	20 m²
KITCHEN	8 m²
CORRIDOR	11 m²
WC	3 m²
LAUNDRY	1 m²



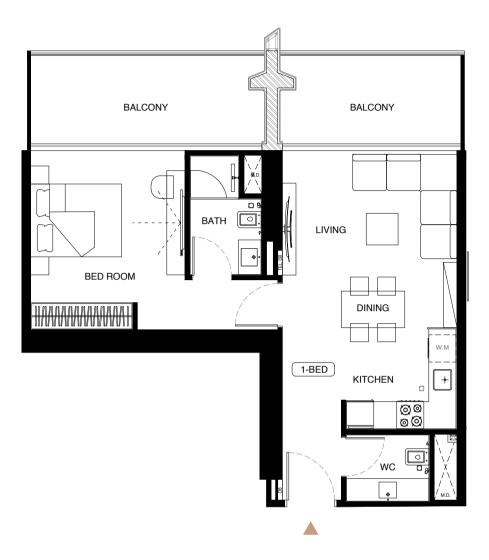


AREA	SQ.M.	SQ.FT.
SUITE AREA	52.22 m²	562.09 ft <sup>2</sup>
BALCONY AREA	15.65 m²	168.46 ft²
TOTAL UNIT AREA	67.87 m²	730.55 ft <sup>2</sup>

M.BATH	4 m <sup>2</sup>
M.BEDROOM	15 m²
LIVING & DINING	14 m²
KITCHEN	5 m <sup>2</sup>
CORRIDOR	5 m²
WC	3 m <sup>2</sup>



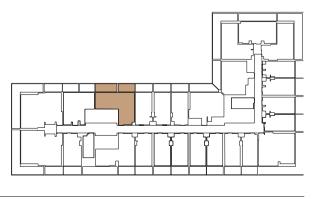
BEDROOM TYPE 0



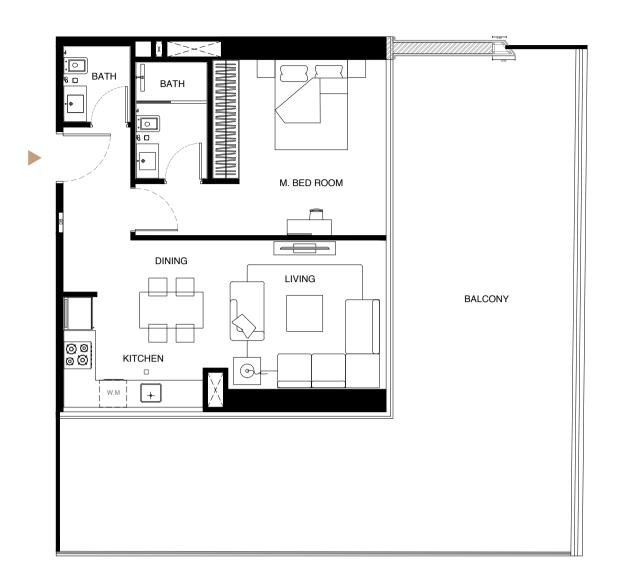
AREA	SQ.M.	SQ.FT.
SUITE AREA	55.06 m <sup>2</sup>	592.66 ft <sup>2</sup>
BALCONY AREA	19.41 m²	208.93 ft <sup>2</sup>
TOTAL UNIT AREA	74.47 m <sup>2</sup>	801.59 ft <sup>2</sup>

### FLAT DESIGN COMPONENTS

MDATU	4 0
M.BATH	4 m <sup>2</sup>
M.BEDROOM	16 m²
LIVING & DINING	15 m²
KITCHEN	6 m²
CORRIDOR	5 m <sup>2</sup>
WC	3 m <sup>2</sup>

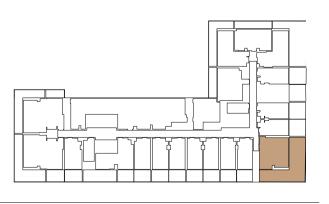


Disclaimer: 1. All room dimensions are measured to structural elements and exclude wall finishes and construction tolerances. 2. All dimensions have been provided by our consultant architects. 3. All materials, dimensions and drawings are approximate. Information is subject to change without notice. 4. Actual suite area may vary from the stated area. Drawings not to scale. The developer reserves the right to make revisions. 5. Calculation of suite area is measured as the area bounded by the centre line of demising or partition walls separating one unit from another unit, the exterior face of all exterior walls, and the exterior face of the corridor wall enclosing the adjoining unit. 6. Calculation of balcony area is measured as the area bounded by the centre line of demising or partition walls separating one unit from another unit, the outmost face of the enclosing guard and the external face of the adjoining balcony. 7. The units are measured at typical floor in the building. Columns may varyt in size depending on the floor level. 8. For each unit type, unit sizes and details might be slightly different. Please refer to the sales and purchase agreement for the actual size of each specific unit.



AREA	SQ.I	٧I.	SQ.FT.
SUITE AREA	58.03	m²	624.63 ft <sup>2</sup>
BALCONY AREA	69.20	m²	744.86 ft <sup>2</sup>
TOTAL UNIT AREA	127.23	m²	1369.49 ft <sup>2</sup>

M.BATH	4 m²
M.BEDROOM	17 m²
LIVING	13 m²
KITCHEN & DINING	8 m²
CORRIDOR	10 m²
BATH	3 m <sup>2</sup>



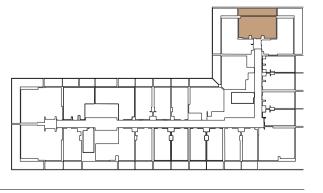
BEDROOM TYPE



AREA	SQ.M.	SQ.FT.
SUITE AREA	50.71 m²	545.84 ft²
BALCONY AREA	17.76 m²	191.17 ft²
TOTAL UNIT AREA	68.47 m²	737.00 ft <sup>2</sup>

### FLAT DESIGN COMPONENTS

M.BATH	4 m²
M.BEDROOM	14 m²
LIVING & DINING	17 m²
KITCHEN	6 m <sup>2</sup>
CORRIDOR	3 m <sup>2</sup>
WC	2 m²



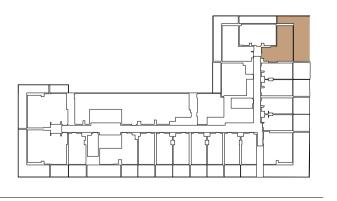
Disclaimer: 1. All room dimensions are measured to structural elements and exclude wall finishes and construction tolerances. 2. All dimensions have been provided by our consultant architects. 3. All materials, dimensions and drawings are approximate. Information is subject to change without notice. 4. Actual suite area may vary from the stated area. Drawings not to scale. The developer reserves the right to make revisions. 5. Calculation of suite area is measured as the area bounded by the centre line of demising or partition walls separating one unit from another unit, the exterior face of all exterior walls, and the exterior face of the corridor wall enclosing the adjoining unit. 6. Calculation of balcony area is measured as the area bounded by the centre line of demising or partition walls separating one unit from another unit, the exterior face of the adjoining balcony. 7. The units are measured at typical floor in the building. Columns may varyt in size depending on the floor level. 8. For each unit type, unit sizes and details might be slightly different. Please refer to the sales and purchase agreement for the actual size of each specific unit.





AREA	SQ.I	VI.	SQ.FT.
SUITE AREA	51.83	m²	557.89 ft²
BALCONY AREA	59.18	m²	637.01 ft <sup>2</sup>
TOTAL UNIT AREA	111.01	m²	1194.90 ft <sup>2</sup>

M.BATH	4 m <sup>2</sup>
M.BEDROOM	15 m²
LIVING & DINING	20 m²
KITCHEN	5 m²
CORRIDOR	5 m²
WC	3 m²



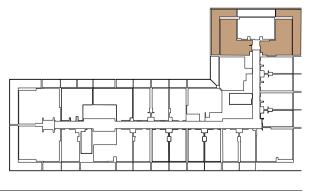
2	
П	
ட	
<b>/</b>	
H	
$\geq$	
$\overline{O}$	
Ŏ	
$\Box$	
Ш	
$\Box$	
_	



AREA	SQ.M.	SQ.FT.
SUITE AREA	51.83 m²	557.89 ft <sup>2</sup>
BALCONY AREA	32.97 m²	354.89 ft <sup>2</sup>
TOTAL UNIT AREA	84.80 m <sup>2</sup>	912.78 ft²

### FLAT DESIGN COMPONENTS

M.BATH	4 m²
M.BEDROOM	15 m²
LIVING & DINING	20 m²
KITCHEN	5 m <sup>2</sup>
CORRIDOR	5 m²
WC	3 m <sup>2</sup>



Disclaimer: 1. All room dimensions are measured to structural elements and exclude wall finishes and construction tolerances. 2. All dimensions have been provided by our consultant architects. 3. All materials, dimensions and drawings are approximate. Information is subject to change without notice. 4. Actual suite area may vary from the stated area. Drawings not to scale. The developer reserves the right to make revisions. 5. Calculation of suite area is measured as the area bounded by the centre line of demising or partition walls separating one unit from another unit, the exterior face of all exterior walls, and the exterior face of the corridor wall enclosing the adjoining unit. 6. Calculation of balcony area is measured as the area bounded by the centre line of demising or partition walls separating one unit from another unit, the outmost face of the enclosing guard and the external face of the adjoining balcony. 7. The units are measured at typical floor in the building. Columns may varyt in size depending on the floor level. 8. For each unit type, unit sizes and details might be slightly different. Please refer to the sales and purchase agreement for the actual size of each specific unit.

### 2 BEDROOMS

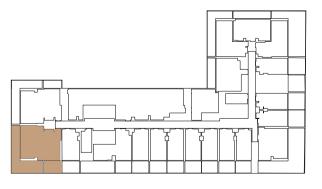
# 2 BEDROOMS TYP

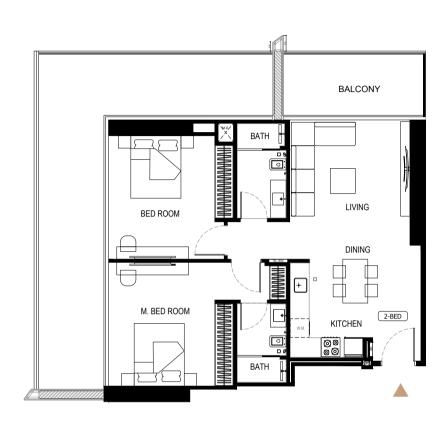


AREA	SQ.M	SQ.
SUITE AREA	5420 m²	583.40 ft²
BALCONY AREA	38.13 m²	410.43 ft²
TOTAL UNIT AREA	92.33 m²	993.83 ft <sup>2</sup>

### FLAT DESIGN COMPONENTS

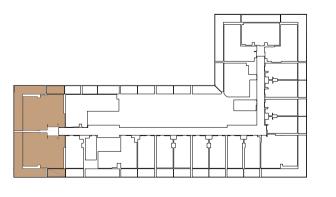
M.BATH	4 m²
M.BEDROOM	18 m²
LIVING	17 m²
KITCHEN & DINING	9 m²
CORRIDOR	6 m²
BATH	5 m²
BEDROOM	15 m²



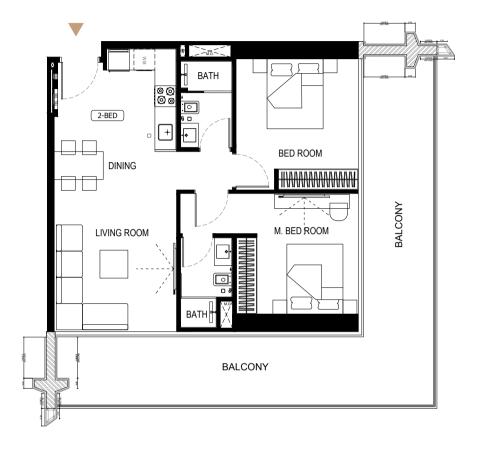


AREA	SQ.M	SQ.
SUITE AREA	83.12 m²	894.70 ft <sup>2</sup>
BALCONY AREA	44.32 m²	477.06 ft <sup>2</sup>
TOTAL UNIT AREA	127.44 m²	1371.75 ft²

M.BATH	4 m²
M.BEDROOM	18 m²
LIVING	15 m²
KITCHEN & DINING	10 m²
CORRIDOR	7 m²
BATH	5 m²
BEDROOM	15 m²

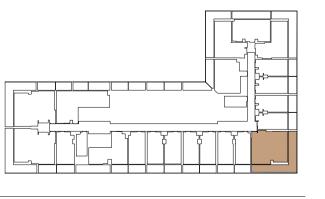


2 BEDROOMS



SQ.M	SQ.	
70.41 m²	757.89 ft <sup>2</sup>	
40.19 m²	432.60 ft <sup>2</sup>	
110.60 m²	1190.49 ft <sup>2</sup>	
	70.41 m² 40.19 m²	70.41 m <sup>2</sup> 757.89 ft <sup>2</sup> 40.19 m <sup>2</sup> 432.60 ft <sup>2</sup>

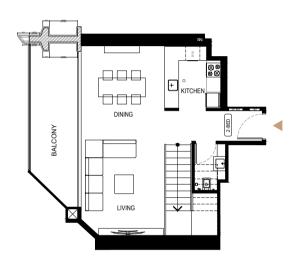
FLAT DESIGN COMPONENTS	
M.BATH	4 m²
M.BEDROOM	14 m²
LIVING	18 m²
KITCHEN & DINING	8 m²
CORRIDOR	6 m²
BATH	4 m²
BEDROOM	13 m²



Disclaimer: 1. All room dimensions are measured to structural elements and exclude wall finishes and construction tolerances. 2. All dimensions have been provided by our consultant architects. 3. All materials, dimensions and drawings are approximate. Information is subject to change without notice. 4. Actual suite area may vary from the stated area. Drawings not to scale. The developer reserves the right to make revisions. 5. Calculation of suite area is measured as the area bounded by the centre line of demising or partition walls separating one unit from another unit, the exterior face of all exterior walls, and the exterior face of the corridor wall enclosing the adjoining unit. 6. Calculation of balcony area is measured as the area bounded by the centre line of demising or partition walls separating one unit from another unit, the outmost face of the enclosing guard and the external face of the adjoining balcony. 7. The units are measured at typical floor in the building. Columns may varyt in size depending on the floor level. 8. For each unit type, unit sizes and details might be slightly different. Please refer to the sales and purchase agreement for the actual size of each specific unit.





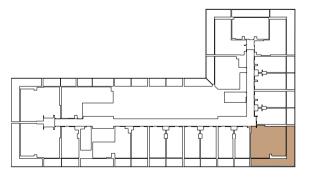


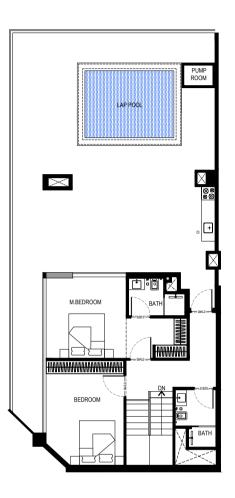
2607.13 ft<sup>2</sup>

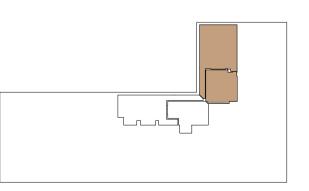
### FLAT DESIGN COMPONENTS

TOTAL UNIT AREA 110.60 m<sup>2</sup>

M.BATH	4 m²
M.BEDROOM	14 m²
LIVING & DINING	28 m²
KITCHEN	8 m²
CORRIDOR + STAIRCASE	26 m²
BATH	4 m²
BEDROOM	16 m²
WC	3 m²

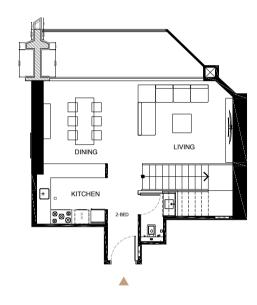






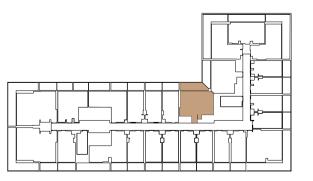


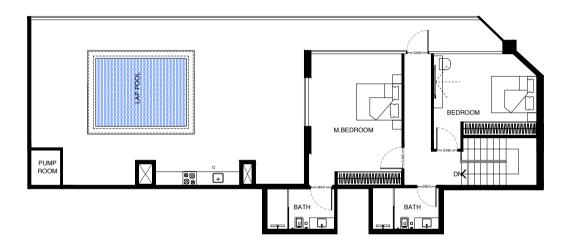


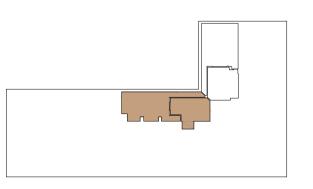


AREA	SQ.M	SQ.
SUITE AREA	131.49 m²	1415.35 ft²
BALCONY AREA	113.31 m²	1219.66 ft²
TOTAL UNIT AREA	244.80 m²	2635.01 ft <sup>2</sup>

M.BATH	5 m²
M.BEDROOM	20 m²
LIVING & DINING	28 m²
KITCHEN	7 m²
CORRIDOR + STAIRCASE	29 m²
BATH	5 m²
BEDROOM	17 m²
WC	3 m²







### BINGHATTI ST/RLIGHT